

## Capability Maturity Model Integration (CMMI) Introduction and Overview

Dr. Ralf Kneuper

Beratung für Softwarequalitätsmanagement und Prozessverbesserung



#### Ralf Kneuper



- Dipl.-Mathematiker, Univ. of Bonn
- PhD Computing Science, Univ. of Manchester
- 1989-1995: Software AG
  - Quality assurance, quality management, ISO 9000
- 1995-2005: Deutsche Bahn/TLC/DB Systems
  - Senior consultant, project lead
  - Quality management, internal CMM(I) consultant, development processes, project management
- Since 2003: Independent consultant on CMMI
- Speaker of GI SIG on software processes
- SEI-Authorized CMM Lead Assessor, CMMI Lead Appraiser
- Coordinator of the German CMM(I) Lead Appraiser and Instructor Board (CLIB)
- Contact: ralf@kneuper.de



#### Where do I find out more about CMMI?



#### **Original CMMI documentation**

- Capability Maturity Model Integration (CMMI), CMMI for Systems Engineering and Software Engineering (CMMI-SE/SW, V1.1) Continuous Representation CMU/SEI-2002-TR-001
- Capability Maturity Model Integration (CMMI), CMMI for Systems Engineering and Software Engineering (CMMI-SE/SW, V1.1) Staged Representation CMU/SEI-2002-TR-002
  - both available at http://www.sei.cmu.edu/cmmi
- Mary Beth Chrissis, Mike Konrad, Sandy Shrum: CMMI. Guidelines for Process Integration and Product Improvement. 663 S., SEI Series in Software Engineering, Addison-Wesley, Boston. 2003

#### **Further reading**

- Ahern, Clouse, Turner: CMMI Distilled.
   A Practical Introduction to Integrated Process Improvement.
   2nd ed, Addison-Wesley, 2003
- Kneuper: CMMI.
   Verbesserung von Softwareprozessen mit Capability
   Maturity Model Integration.
   2nd edition, dpunkt.verlag, January 2006 (http://www.dpunkt.de/cmmi/)



 see also http://www.kneuper.de/cmmi/cmmi-lit.htm





# "The quality of a product is largely determined by the quality of the process that is used to develop and maintain it."

Based on TQM principles as taught by Shewhart, Juran, Deming and Humphrey.



### Why do we want software process improvement (CMM, CMMI, ...)?



#### What does the customer want?

 High-quality results that satisfy the requirements and are completed in time and in budget

#### What does the management want?

- High customer satisfaction
- High productivity
- Control over projects

#### What do the developers want?

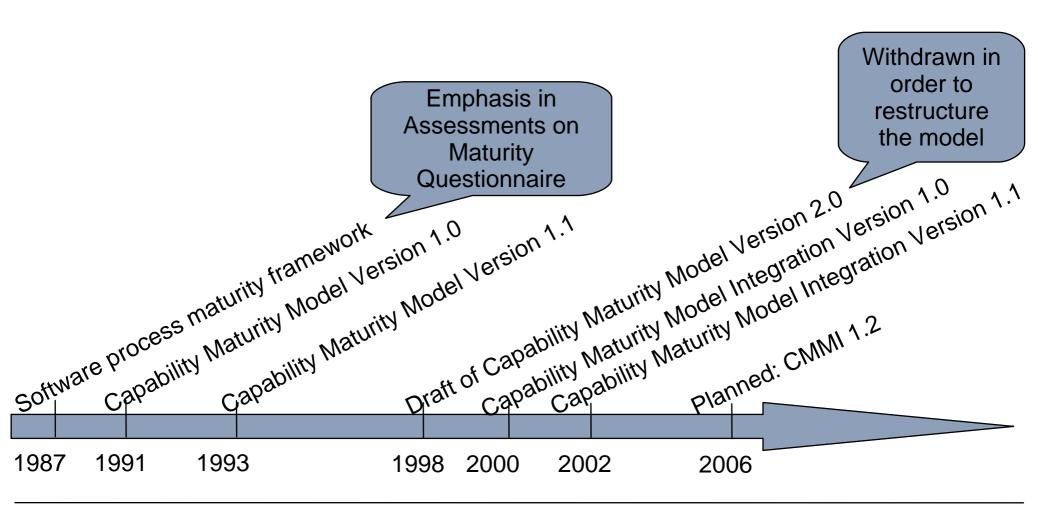
Do their job in peace

Software Process Improvement Spills.



#### **Versions of CMM(I)**







#### **Capability Maturity Model Integration (CMMI) Project**

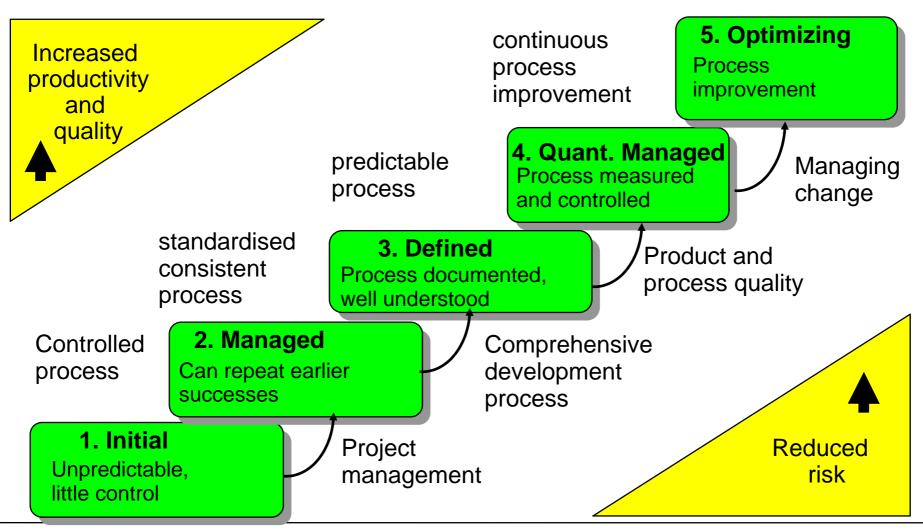


- Project started in 1997
- CMMI-SE/SW Version 1.0 released in August 2000
- CMMI-SE/SW Version 1.1 released in January 2002
  - "staged" and "continuous" representation
  - one common document covering Systems and Software Engineering
  - some additional requirements compared to SW-CMM 1.1
  - in some cases requirements are stated more explicitly
    - mainly requirements that were obviously meant but not stated explicitly
  - SPICE (ISO 15504) conformant
  - More structure, higher abstraction level
- "Sunset period" until end of 2003
- Revised assessment method ("SCAMPI" instead of "CBA-IPI")



#### The five maturity levels of CMMI

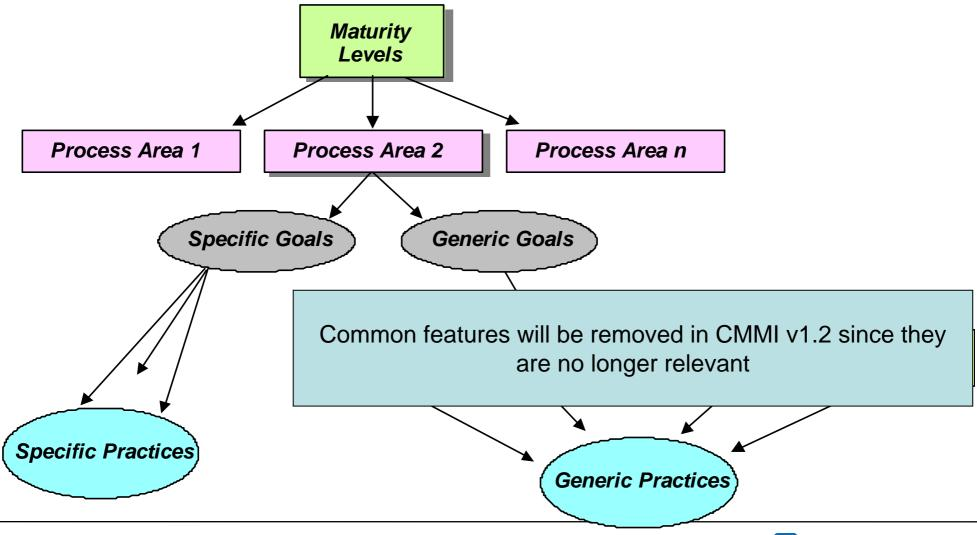


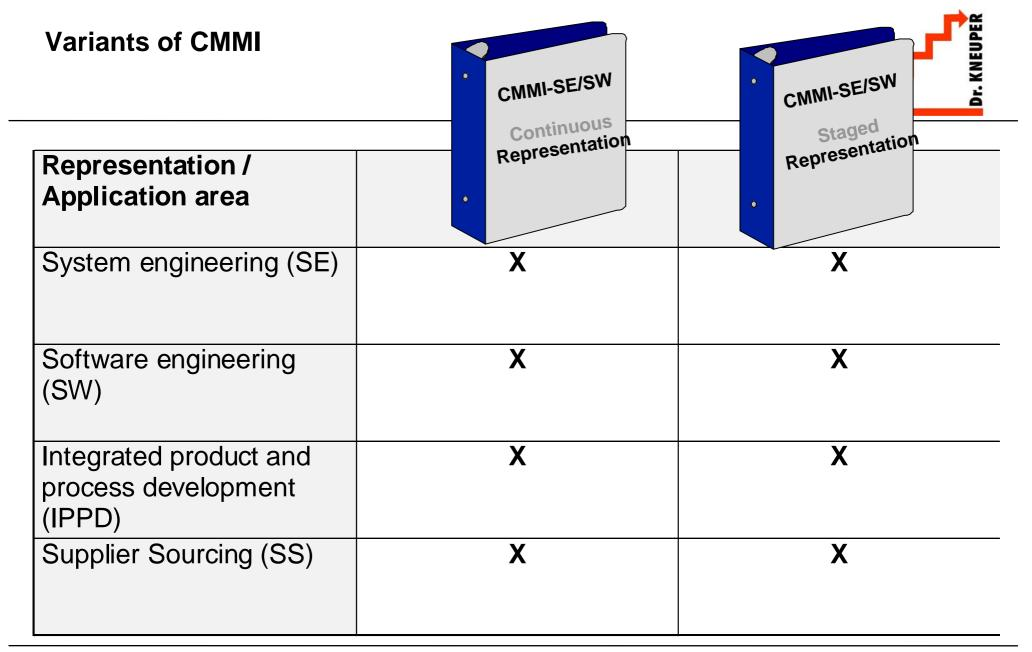




### **Structure of CMMI Staged Representation**







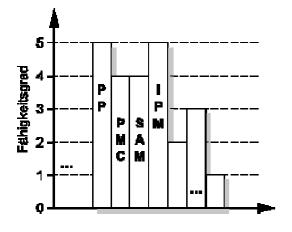


#### Levels



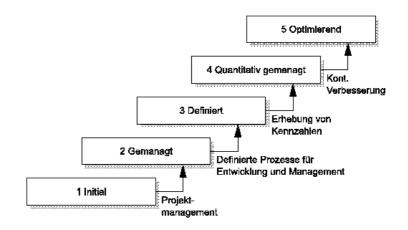
#### Capability Level (Continuous representation)

- Capability levels apply to one process area
- Capability levels range from 0 (no requirements) to 5



#### Maturity Level (Staged representation)

- Maturity levels apply to the totality of all process areas
- Maturity levels range from 1 (no requirements) to 5

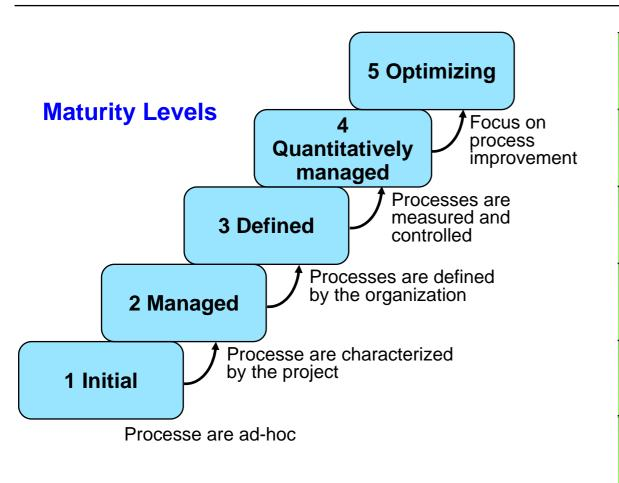




#### **CMMI**

#### Maturity Levels vs. Capability Levels





- 5 Optimizing
- 4 Quantitatively managed
- 3 Defined
- 2 Managed
- 1 Performed)
- 0 Incomplete

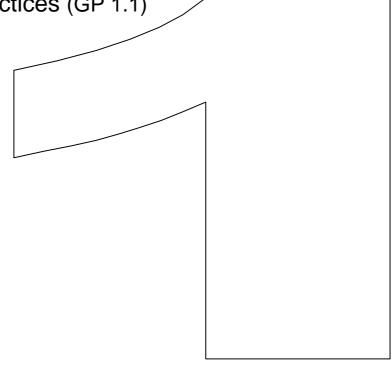
**Capability Levels** 



#### **Generic Goal Level 1**



- Achieve Specific Goals (GG 1)
  - Perform Base Practices (GP 1.1)



### **Generic Goal Level 2 Managed Process**

Careful: in CMM, "managed" referred to level 4



#### Institutionalize a Managed Process (GG 2)

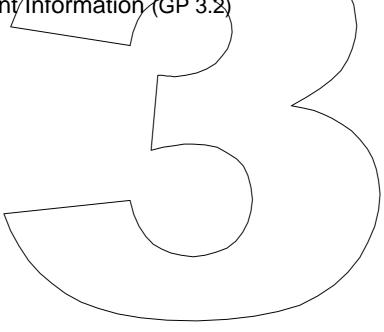
- Establish an Organizational Policy (GP 2.1)
- Plan the Process (GP/2.2)
- Provide Resources (GP 2.3)
- Assign Responsibility (GP 2.4)
- Train People (GP 2.5)
- Manage Configurations (GP 2,8)
- Identify and Involve Relevant Stakeholders (GP 2.7)
- Monitor and Control the Process (GP 2.8)
- Objectively Evaluate Adherence (GP 2.9)
- Review Status with Higher Level Management (GP 2.10)



### **Generic Goal Level 3 Defined Process**



- Institutionalize a Defined Process (GG 3)
  - Establish a Defined Process (GP 3.1)
  - Collect Improvement/Information (GP 3.2)



### **Generic Goal Level 4 / 5 Quantitatively Managed Process / Optimizing Process**



- Institutionalize a Quantitatively Managed Process (GG 4)
  - Establish Quantitative Objectives for the Process (GP 4.1)
  - Stabilize Subprocess Performance (GP 4.2)

- Institutionalize an Optimizing Process (GG 5)
  - Ensure Continuous ₱roce\$s Improvement (GP 5.1)
  - Correct Root Causes of Problems (GR 5.2)


GG 4 and GG 5 are only contained in the continuous representation



#### **Agenda**



- Introduction
- History and Motivation
- Structure of CMMI
- Generic Goals Overview
- Maturity Level 2 and 3 Process Areas
  - Generic Goals Revisited
  - CMMI Appraisals
  - Introducing CMMI into an Organization
  - CMMI and ISO 15504 (SPICE)





### CMMI (CMMI-SE/SW V. 1.1) Process Areas by Category and Maturity Level



	Process Mgmt.	Project Management	Engineering	Support
2		Project Planning (PP)  Project Monitoring and Control (PMC)  Supplier Agreement Management (SAM)	Requirements Management (REQM)	Configuration Management (CM)  Process & Product Quality Assurance (PPQA)  Measurement and Analysis (MA)
3	Organizational Process Focus (OPF)  Organizational Process Definition (OPD)  Organizational Training (OT)	Integrated Project Management (IPM)  Risk Management (RSKM)	Requirements Development (RD)  Technical Solution (TS)  Product Integration (PI)  Verification (VER)  Validation (VAL)	Decision Analysis and Resolution (DAR)
4	Organizational Process Performance (OPP)	Quantitative Project Management (QPM)		
5	Organizational Innovation and Deployment (OID)			Causal Analysis and Resolution (CAR)



### **Engineering process areas Requirements Management**

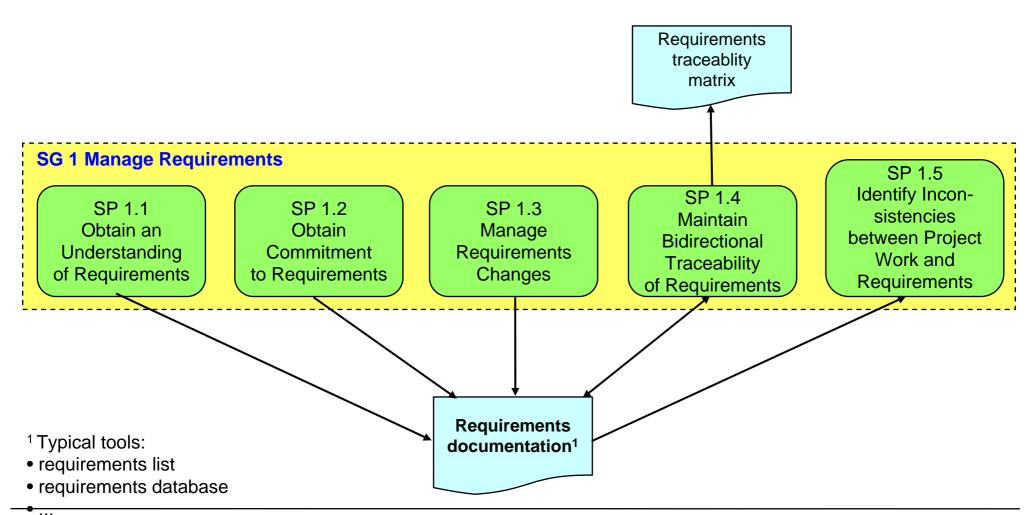


The purpose of Requirements Management is to manage the requirements of the project's products and product components and to identify inconsistencies between those requirements and the project's plans and work products.



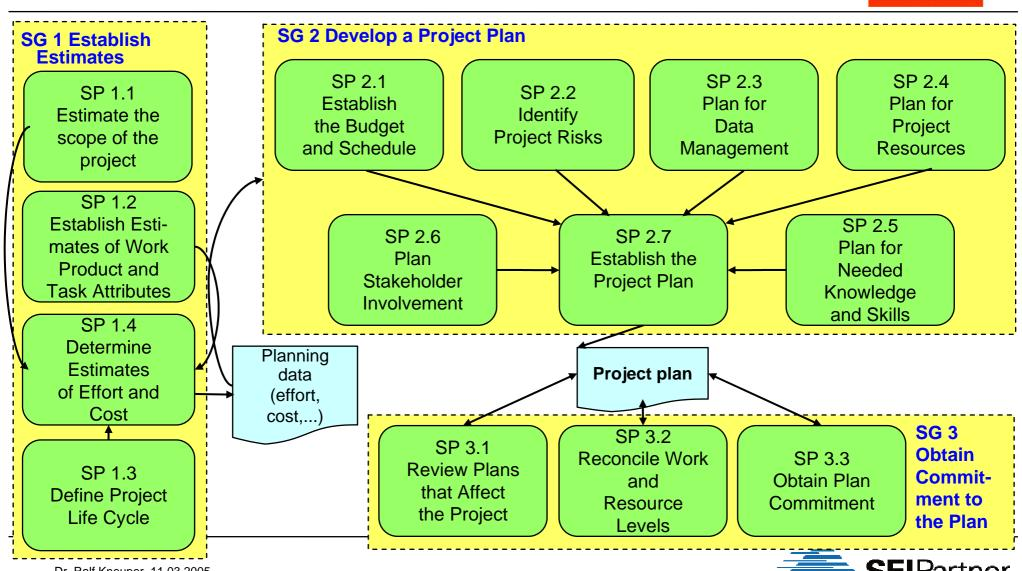
#### **Requirements Management**





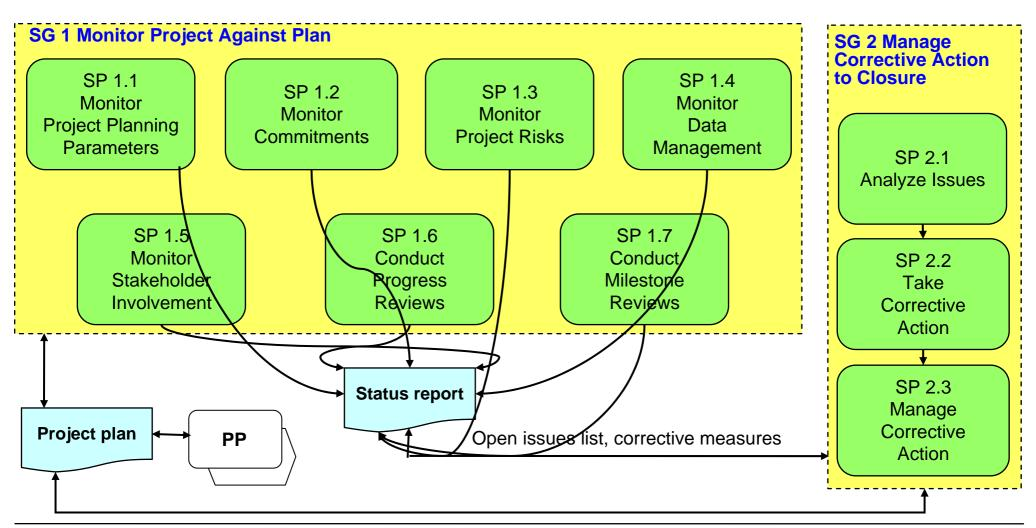
#### **Project Planning**





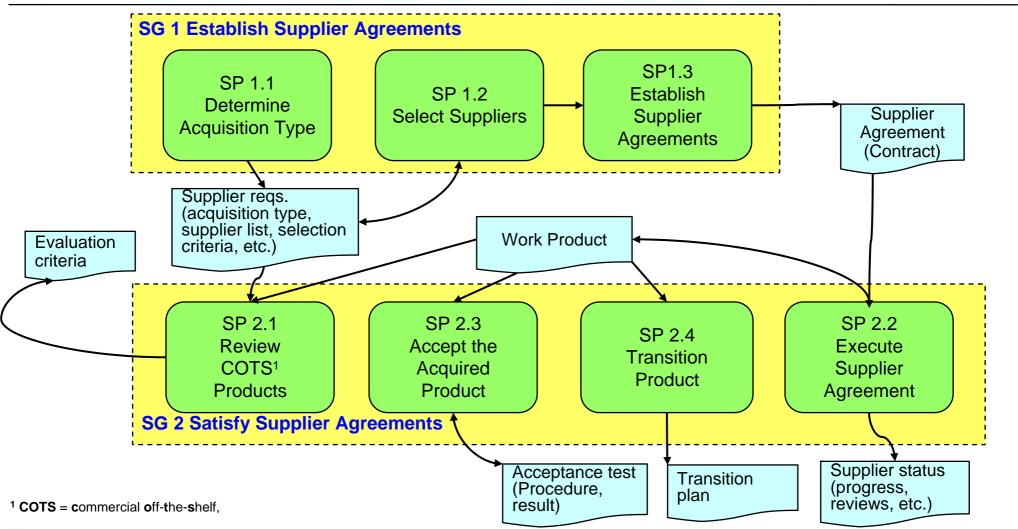
#### **Project Monitoring and Control**





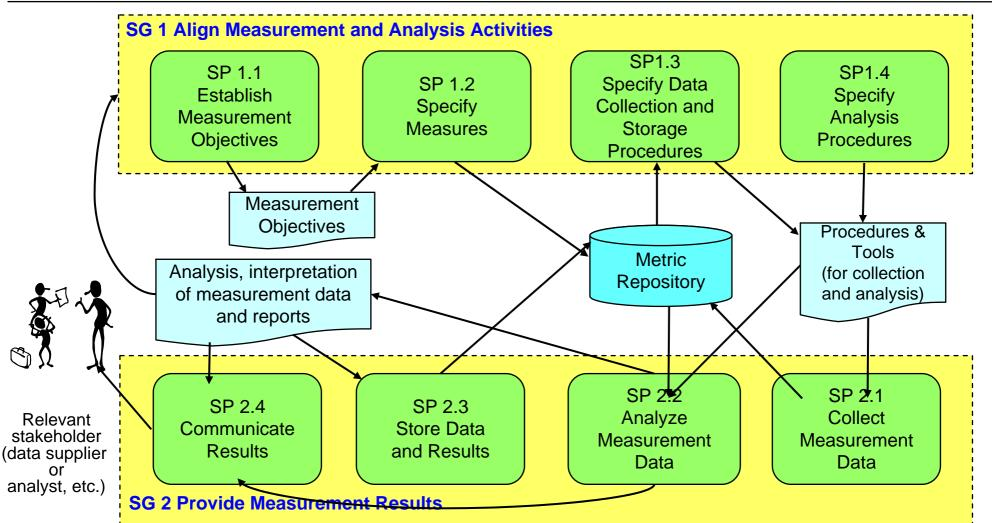
#### **Supplier Agreement Management**





#### **Measurement and Analysis**

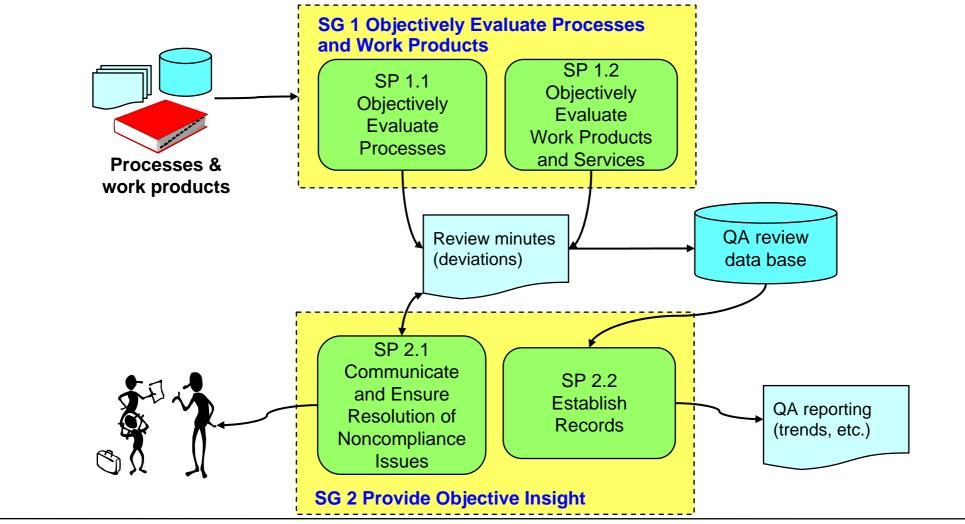






#### **Process and product quality assurance**







### **Engineering process areas Requirements Development**



The purpose of Requirements Development is to produce and analyze customer, product, and product-component requirements.



### **Engineering process areas Technical Solution**



The purpose of Technical Solution is to design, develop, and implement solutions to requirements.

Solutions, designs, and implementations encompass products, product components, and product-related lifecycle processes either singly or in combinations as appropriate.



### **Engineering process areas Product integration**



The purpose of Product Integration is to assemble the product from the product components, ensure that the product, as integrated, functions properly, and deliver the product.



### **Engineering process areas Verification**



The purpose of Verification is to ensure that selected work products meet their specified requirements.



### **Engineering process areas** Validation



The purpose of Validation is to demonstrate that a product or product component fulfills its intended use when placed in its intended environment.



#### **Verification vs. Validation**



#### Verification

- "Do things right"
- do what was specified previously

#### Validation

- "Do the right thing"
- do what the customer really needs



### **Process Management Process Areas Organizational Process Focus**



The purpose of Organizational Process Focus is to plan and implement organizational process improvement based on a thorough understanding of the current strengths and weaknesses of the organization's processes and process assets.



### **Process Management Process Areas Organizational Process Definition**



The purpose of Organizational Process Definition is to establish and maintain a usable set of organizational process assets.



### **Process Management Process Areas Organizational Training**



The purpose of Organizational Training is to develop the skills and knowledge of people so they can perform their roles effectively and efficiently.




### Project management process areas Integrated Project Management



- The purpose of Integrated Project Management is to establish and manage the project and the involvement of the relevant stakeholders according to an integrated and defined process that is tailored from the organization's set of standard processes.
  - SG 1 Use the Project's Defined Process
    - Establish the Project's Defined Process
    - Use Organizational Process Assets for Planning Project Activities
    - Integrate Plans
    - Manage the Project Using the Integrated Plans
    - Contribute to the Organizational Process Assets

SG 2 Coordinate and Collaborate with Relevant Stakeholders

- Manage Stakeholder Involvement
- Manage Dependencies
- Reserve Coordination Issues





### Project management process areas Risk Management



- The purpose of Risk Management is to identify potential problems before they occur, so that risk-handling activities may be planned and invoked as needed across the life of the product or project to mitigate adverse impacts on achieving objectives.
  - SG 1 Prepare for Risk Management
    - Determine Risk Sources and Categories
    - Define Risk Parameters
    - Establish a Risk Management Strategy

- SG 2 Identify and AnalyzeRisks
  - Identify Risks
  - Evaluate, Categorize, and Prioritize Risks
- SG 3 Mitigate Risks
  - Develop Risk Mitigation Rlans
  - Implement Risk Mitigation
     Plans



### **Support process areas Decision Analysis and Resolution**



 The purpose of Decision Analysis and Resolution is to analyze possible decisions using a formal evaluation process that evaluates identified alternatives against established criteria.

- SG 1 Evaluate Alternatives
  - Establish Guidelines for Decision Analysis
  - Establish Evaluation Criteria
  - Identify Alternative Solutions
  - Select Evaluation Methods
  - Evaluate Alternatives
  - Select Solutions



### Additional Process Areas for Other Disciplines (all Maturity Level 3)



#### CMMI-SE/SW/IPPD

- Integrated Teaming (IT)
- Organizational Environment for Integration (OEI)
- Integrated Project Management for IPPD (IPM)
  - Two additional goals

#### CMMI-SE/SW/IPPD/SS

Integrated Supplier Management (ISM)



#### **Rough timeline for a SCAMPI Appraisals**



decision to have assessment, select lead assessor 1 - 2 months create appraisal input months Readiness Review prepare appraisal plan 1 - 2 months



#### **Rough timeline for a SCAMPI Appraisals**



decision to have assessment, select lead assessor

1 - 2 months

create appraisal input

1 - 2 months

Readiness Review prepare appraisal plan

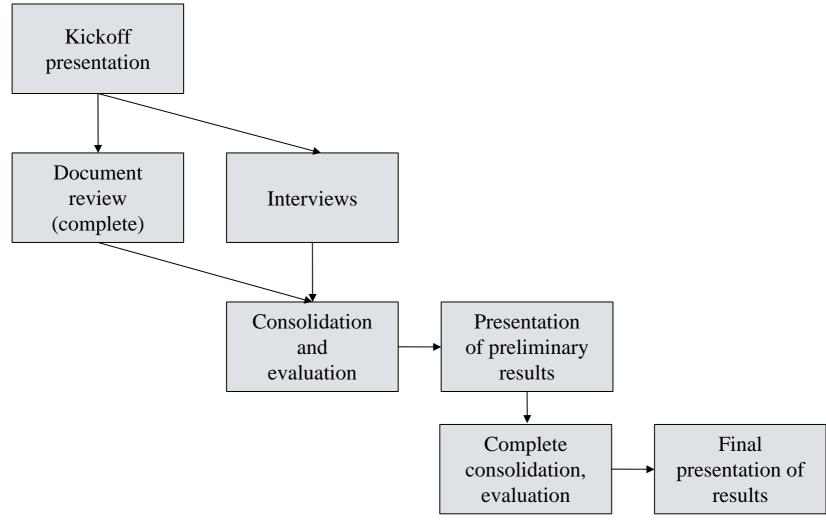
1 - 2 months

Assessment on-site



### **Appraisal process On-site**







#### **Appraisal Requirements for CMMI (ARC)**



	Class A	Class B	Class C
Reliability and			
correctness of	high	medium	low
results			
Effort	high (>100 days)	medium	low
Frequency	low (< 1/year)	medium	high
<b>Data Sources</b>	3	2	1
Rating	yes	no	no
Standard Method	SCAMPI	none (SCAMPI B none (SCAMPI C planned) planned)	

